





Strategic Lighting Group | Strategic Lighting (Europe) Limited | Narrow Lane End Works, 64 Worple Road, Epsom, Surrey KT18 7AG | England UK Tel. +44 (0)845 241 4631 | Fax. +44 (0)845 241 4632 | Email. info@strategiclighting.com | www.strategiclighting.com


2

TECHNICAL SPECIFICATION DATA

XPEDIA

monochromatic - DALI-dimmable









Driver / Gear Integral



value - Warm White





















ambient lighting and introduce down/up spotlighting Xpedia [Ex-Pee-dear] is derived from the English "Expedi ant" and was so named as it was a good and quick solution to a frequent lighting need.

Product Summary

 Decorative acrylic tube with down spotlights or up/down spotlight combination in LED. Ambient general side light by 3 x 14W / 24W T5 lamps. • High Output max 32W LED 2000lm in fixed medium 34°. • Metal Halide option 35W/70W CDM-T in 24°,34°&44° beam. Integral Gear.

Applications

· Ideal for showrooms and retail. · Reception areas & desk. · Display & exhibitions.

Lamp Type LED: 19W/20W & 29W/32W PowerLEDs LED Qty Multiple Overlaid LED : Philips Fortimo SLM Series Lamp Source . Lumen Output LED : 1,500lms/2000lms - 20W / 32W Lamp CRI LED > 80 . LED Life LED : 50.000hrs [CIE electronic parts default] Optic Beams Medium 32° (Half Peak Brightness) LED Colours Monochromatic Whites

CDM-T Performance

Metal Halide : 35W / 70W CDM-T Lamp Type Metal Halide : 35W - 3.300lms Lumen Output 70W - 6,600lms Lamp CRI > 80

LED Life Metal Halide : 12,000hrs Metal Halide : 3000K / 4200K Colours

Electrical Data

LED 19W-32W / CDM-T 35W-70W Integral Mains Power LED Fortimo only Data Protocol(s) DALI Touch



Description

IP20

A decorative acrylic cylinder pendant with optional up/down spotlights in LED using 2000lm high output superior commercial grade Philips "Fortimo SLM " series LED for ultimate confidence. Available in optional 3000K or 4000K White LED's with highly polished performance medium beam 34° reflector. Ambient general illumination provided by uniform side acrylic lighting from 3 x 14W/24W T5 lamps. Full photometrics and calibrated heat sink for reliability. Ideal for high quality down spot lighting of energy efficient areas which also require ambient light. Integral gear. Metal Halide option as 35W/70W for the up/down spotlight component available in 24°, 34° & 44° beam angles. Suspension by discreet modern fine-wire cable with variable drop height. [1.0metre standardother lengths are optional]. Dimmability is available with option digital DALI Touch for LED spotlights only.

Construction & Finishes

Steel & aluminium housing with decorative acrylic. Finish in painted Aluminium with custom RAL options.

Main Features

• 24° - 44° medium beams • White options - 3000K to 5500K Integrated gear Metal Halide options

Mounting

 Screw plate - standard wire suspensions to 1.0 metre • 3 Core Connectors Live & Neutral power feeds. - with functional Earth.

Connection Diagram A · Connection is for standard main voltage

· See Connection Diagram A - Page 324.

Standard Colours

• Warm White - 3000K - CRI > 80% • Neutral White - 4000K - CRI > 80%







LED Product Order Codes

Down Spot Light Only

	•	• /		
	XPE.120D	CRI >80 - Warm	LED 83 - Down	1 x 20V
	XPE.119D	CRI >80 - Neutral	LED 84 - Down	1 x 19V
	XPE.132D	CRI >80 - Warm	LED 83 - Down	1 x 32V
	XPE.129D	CRI >80 - Neutral	LED 84 - Down	1 x 29V

Up/Down Spot Lights

XPE.220UD	CRI >80 - Warm	LED 83 - Up/Down	2 x 20V	
XPE.219UD	CRI >80 - Neutral	LED 84 - Up/Down	2 x 19V	
XPE.232UD	CRI >80 - Warm	LED 83 - Up/Down	2 x 32V	
XPE.229UD	CRI >80 - Neutral	LED 84 - Up/Down	2 x 29V	

POST-FIX CODES For codes with

14W HE Lamp - For 14W High Efficiency lamp substitute post-fix 24 for post-fix "14". DIMMING - For DALI dimming versions - please post-fix "- DALI".

CDM-T Product Order Codes

Down Spot Light Only

XPE.135.34	CRI >84 - CDM-TC	Down	- 34º Beam	1 x 35W -
XPE.170.34	CRI >84 - CDM-TC	Down	- 34º Beam	1 x 70W -

Up/Down Spot Lights

XPE.235.34 CRI >84 - CDM-TC Up/Down -34°Beam 2 x 35W -XPE.270.34 CRI >84 - CDM-TC Up/Down -34ºBeam 2 x 70W -

POST-FIX CODES

CDM beam angle default is 34°, for other angles - please add post-fix "-24" or "-44" respectively. 14W HE Lamp - For 14W High Efficiency lamp substitute post-fix 24 for post-fix "14". important note: beam angles and lumen outputs are approximate and guide only please refer to full photometric data, lamp manufacturers data or consult technical dept.

Voltage 230Vac mains Load Watts Cable Terminal Yes Gear Configuration Dimming

24°

44°

Xpedia is a useful dropped pendant tube which can infill

LED Performance

Working T°C - 30°C / +85°C

XPEDIA

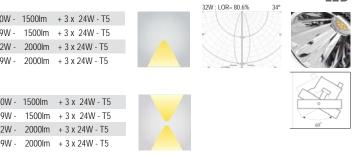
T

1040

1

Ø

monochromatic - DALI-dimmable



3300111	+ 3 X 24VV - 15	
6600lm	+ 3 x 24W - T5	
		1
3300lm	+ 3 x 24W - T5	
6600lm	+ 3 x 24W - T5	

2200lm . 2 x 24W/ TE

















PENDANT SUSPENSION LUMINAIRES







XICATA - ROTATOR 2

VELA PUNTI



RETAIL SHOWROOMS



AMBIENTALE



PUNTO VENDI series

Page 87 T5 - 4x24W LED OPTION











Page 72







RECEPTION AREAS

SHOPPING MALLS

PENDANT SUSPENSION LUMINAIRES

PENDANT AMBIENT - T5



CAMEO SQUARE



HOTEL LOBBY RECEPTION

PENDANT SUSPENSION

Page 87

Page 77
































Page 88











CONFERENCE HALLS





Page 83 T5 - 4x54W











QUADINI - SPOTS



SALUTO

Page 96

RETAIL MERCHANDISE

LED













Page 97 LED / CDM-T

PUNTO VENDI series

