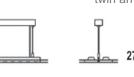




LED - monochromatic circuit dimmable

MONZA LED

680 / 1360



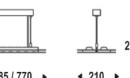














# **Product Purpose & Meaning**

- The Monza LED suspension uses individual louvre cells for each PowerLED. [Techno Micro-prismatic option also].
- The name "Monza" [Monn-Za] is synonymous for power with control.

### **Product Summary**

- Direct office suspended luminaire with twin-blade profile
- with optional bladed louvre or techno-prismatic diffuser.
- Leading high output 3W PowerLED array 6500K. Ultra-slimline 27mm profile height.
- Dimmable with all digital signal protocols.
- Remote emergency versions 3 hour maintained.

### **Applications**

- · Main & ancillary offices, meeting rooms and cellular office desking.
- Schools, libraries, conference suites. • Ideal for showrooms and retail.

## **LED Performance**

3W 800mA PowerLED - Philips Lumiled 16 or 32 LED array Lamp Source Philips Lumiled Lumen Output 55lm/w Lamp CRI > 80 [6000K] typically 50,000hrs Refer to Polar Curve and Photometric files. Optic Beams

## Electrical Data

Voltage 230Vac mains Load Watts Variable Cable Terminal Yes

Driver integrated in Ceiling Support Gear can be remote to 30 metres.

Configuration Mains Power

Data Protocol(s)DALI, DSI digital or 0-10V analogue

## **Description**

Monza is a slimline architectural stylised suspended direct luminaire with twin blade profile. Available in dedicated LED technology with parabolic louvre cell option or techno-prismatic diffuser. Utilising the latest high output 3W PowerLED's from Philips Lumiled for added confidence and extra durability. Made for modern fine-wire suspension and minimalistic interior design aesthetics. Benefits extra-long LED life and 21st Centrury energy-sustainability for offices which embrace today for all our futures.

## Construction & Finishes

Extruded aluminium body with reflector/louvre in sheet pressed aluminium or with techno-prismatic diffuser. Standard finish in powdercoat painted RAL9006 aluminium. Custom options on request.

## **Main Features**

 LED lifetime 50.000hrs. • Fluxidrive<sup>™</sup> techno-prismatic [ option in PC to Tpa >850°C.] • Designer ultra-slimline 27mm 'blade' aesthetic. • Discreet fine-wire suspension.

### Mounting

• Fine-wire suspension kit to 0.8 metres c/w tool-free easy adjustabilty tension system. c/w ceiling power outlet. • Integral gear • 3 Core Connectors Live & Neutral power feeds - with functional Earth.

### **Connection Diagram A**

· Connection is for standard main voltage with gear & terminals in the ceiling mount plate. • See Connection Diagram A - Page 324.

> LED Colour Consistency : 1 MacAdam Ellipse - 100K

# Product Codes:

### Louvre Controller









Version with twin LED array, each LED contained in its own louvre blade for ultimate glare control. W 210 x L 770mm 2x16x3W LED - 5300lms Parabolic Louvre







## Techno-Prismatic Diffuser



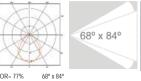
Single LED Array Version with single LED array, LED array behind a linear techno-prismatic diffuser for high output. W 130 x L 680mm 16 x 3W LED - 2650lms Techno-prismatic

32 x 3W LED - 5300lms Techno-prismatic MON.132.TP W 130 x L 1360mm



## Twin LED Array

Version with twin LED array, LED array behind a linear techno-prismatic diffuser for high output. W 210 x L 770mm 2x16x 3WLED - 5300lms Techno-prismatic





photometric data: consult sales department for latest LED's up to date outputs.

### POST-FIX CODES

DIMMING - For dimming by DALI ,DSI or 1-10V please add post-fix "-DALI", "-DSI" or "-1-10V" respectively. EMERGENCY - integrated emergency is not possible - remote gear is possible please add post-fix "-REm3". TPa>850°C Prismatic - For use of high thermal prismatic please add post-fix "TPA". important note: beam angles and lumen outputs are approximate and guide only

please refer to full photometric data, lamp manufacturers data or consult technical dept.

Lumens / Watt

CRI - Group Index

Product Weight

based on 3W - 6000K inc losses



# OFFICE MODULES SUSPENDED & SYSTEMS

product pages start page 27

office - retail - leisure



techno-micro-prismatics Page 30 LED - 65W



PERSCARA RX

Page 32 T5- 2x24W

GIOTTO XS series

OFFICIO series



GIOTTO XS series



MONZA

GIOTTO XS series

SUSPENDED SYSTEM



office - retail - leisure

SUSPENDED LUMINAIRES



AILERON

product pages start page 27

Page 36 30x3W · LED Page 38 3x54W · T5 Page 40 3x80W · T5 Page 42 LED · 32x3W Page 44 LED · 32x3W

**OFFICE MODULES SUSPENDED & SYSTEMS** 

VERONA

Page 46

OFFICE'S

VIENNA

Page 39

OFFICE'S




PERSCARA XS AMBIENTALE



XICATA 48 - WALL UNITS







XICATA 48 - SINGLE T5





XICATA 48 - ROTATOR 2





OFFICE'S SURFACE



OFFICE WALL LUMINAIRES



RETAIL









**RECEPTIONS** 





XICATA 77 RECESSED









KEELIO

DEALER ROOMS

ASYAERO

**RETAIL STORE** 

Page 71 SYSTEM

XICATA 48 - VIENNA

Page 57/61

Page 69

SYSTEM

XICATA 48 - TUBE

XICATA 48 - LED SPOTS



